



## **WELCOME**

to the 2019 Sustainability Summit

Thank you for helping us celebrate 10 years!

Bell Works\_WiFi (open network)



# Decade of Impact

10 Years in the Making

Randall Solomon, Executive Director
Sustainable Jersey / The Sustainability Institute at
The College of New Jersey

# COLLECT

OF NJ POPULATION LIVES IN A

COMMUNITY



OF MUNICIPALITIES PARTICIPATING

of NJ public school districts registered with Sustainable Jersey for Schools







SCHOOLS CERTIFIED

15 SHAFFAED 227 BENNAED



SUSTAINABILITY ACTIONS

COMPLETED by both municipalities and schools

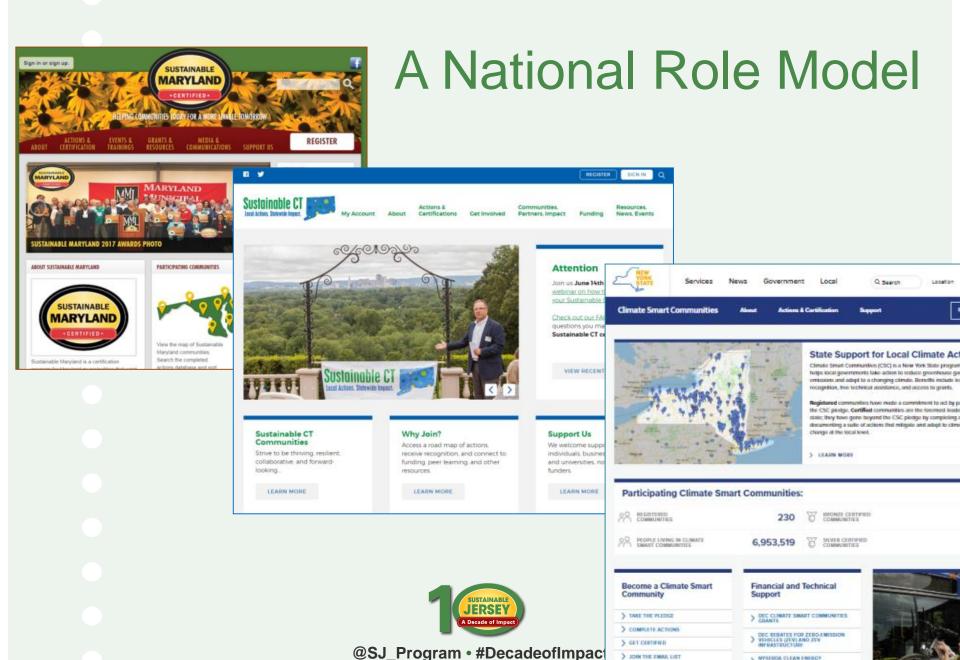


IN GRANTS FOR MUNICIPALITIES, SCHOOLS & SCHOOL DISTRICTS

# **Continued Growth**

- Breaking records in 2019
- Schools Program: rapid growth
- Municipal Program: record
   121 applications for certification
- -3,258 actions submitted
- Technical assistance & support increases





> JOIN THE EMAIL LIST

> MYSEROA CLEAN EMIRCY COMMUNITY CODEDINATO



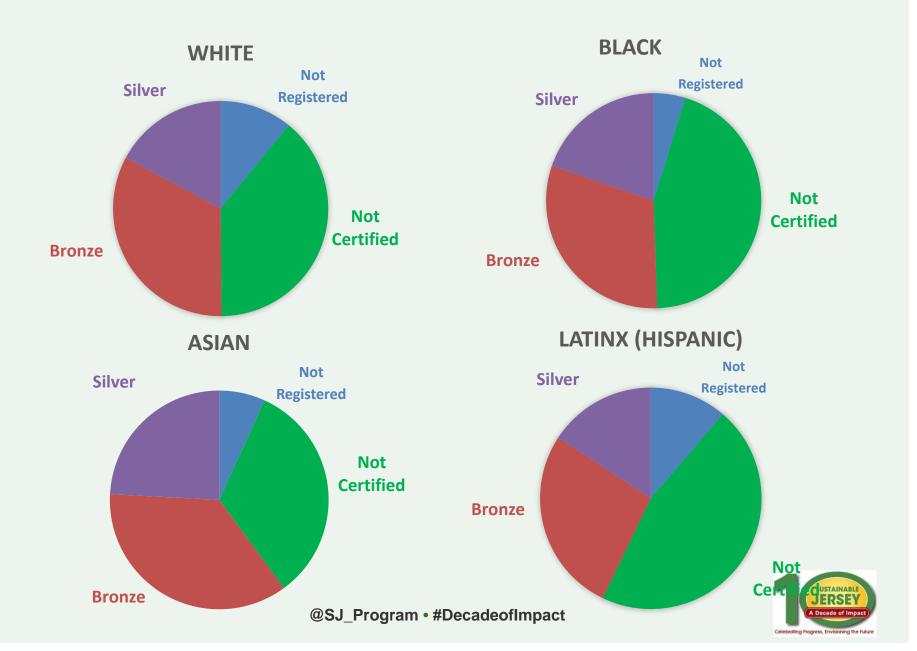
 $@SJ\_Program \bullet \#DecadeofImpact$ 



Who is Sustainable Jersey?



#### Race (Total NJ Population) by Certification

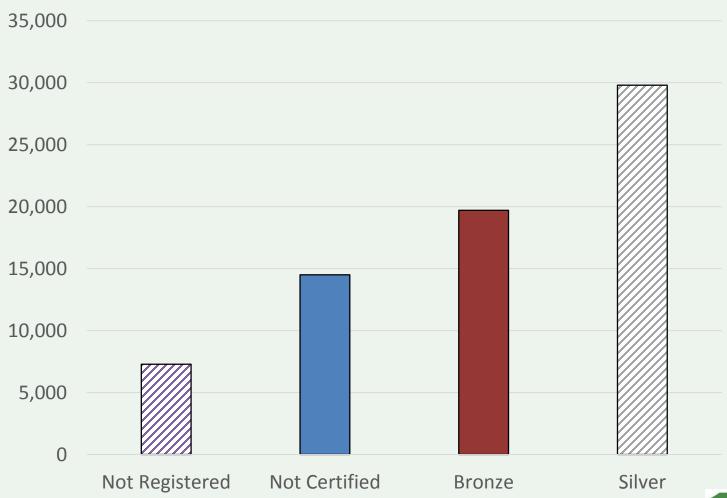


#### **Average Distress Score by Certification Level**





# Average Municipal Population by Certification Level





### We're a movement

Because of you.



# New Jersey League of Municipalities



# Geraldine R. Dodge Foundation



# New Jersey Department of Environmental Protection



# **New Jersey Board** of Public Utilities



# New Jersey School Boards Association



# New Jersey Education Association (NJEA)



## What's Next?



New Jersey Sustainable

STATE OF THE STATE

#### Ten Years of Top Ten Trends

Since 2015, Sustainable Jersey has tracked progress towards sustainability at the state level in an annual Sustainable State of the State Report. For our tenth anniversary, we decided to take a step back and look at the key trends we must influence to achieve a sustainable future. The fact that only two out of the ten are moving in a positive direction, and several have reached critical levels, underscores how essential our work together is.





Annual greenhouse gas emissions from energy consumption have declined since 2006. Over the past few years, however, the gap has widened between our emissions and the rate of reduction needed to meet New Jersey state targets and avoid the worst impacts of climate change.

The recently released report of the Intergovernmental Panel on Climate Change warns that limiting global warming to a safe level would require even more rapid, far-reaching and unprecedented changes in energy, land, urban and infrastructure systems.



The amount of land that has been developed has been steadily increasing at the expense of forest, wetlands, and agricultural land. Over the past decade, the rate of development has slowed, as nearly all non-preserved land has been covered by buildings or pavement.



#### WATER

The ability of New Jersey's lakes, rivers and streams to support essential services has declined over the past several decades. For example, just under a quarter of the state's water bodies were found to fully support safe recreation and fewer than 0.5% were found to be safe for fish consumption.

While the percentage of community drinking water systems that meet quality standards has fluctuated at a high level, those standards do not cover the many new chemicals and prescription drugs that are appearing in our drinking water.



#### HOUSING

Over the past decade, the fraction of households spending a burdensome amount (30% or more) of their income on housing has come down slightly, but it still represents over two-fifths of the population.



While some improvement has occurred over the past decade, air pollution is very unevenly distributed in the state, leaving certain neighborhoods and vulnerable populations regularly exposed to dangerous levels of fine particulate matter and ozone.



#### WASTE

In the past few years, a crisis in the recycling market has lead to increased diversion of waste to incinerators and landfills.

Meanwhile, over the past 10 years, the total amount of municipal solid waste generated per year has not decreased as needed.



#### SOCIAL WELL-BEING

The rate of violent crime reported in New Jersey is 8th lowest in the nation and has been steadily declining. However, this statistic conceals the wide range of local variation in public safety. Rates of incarceration have also come down significantly.



Since the recession, there has been a near steady trend towards increasing income inequality. While the incomes of the wealthiest 20% have grown steadily, the poverty rate is higher, leaving more than 30% of the population unable to meet basic needs in 2016.

Meanwhile, the general dynamism of the economy has decreased as rates of business starts and failures have continued a long downward trend, suggesting that the economy has become less entrepreneurial.



#### EDUCATION

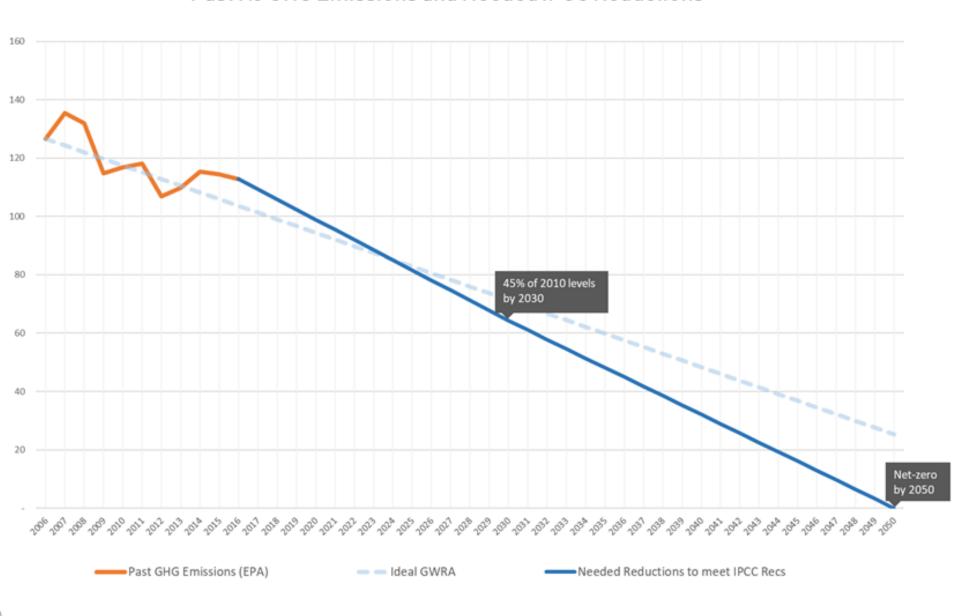
The percentage of students successfully completing high school within four years of entry is high and increasing. There are significant, but decreasing, aps in the rates among White, Black, Hispanic, and Asian students.



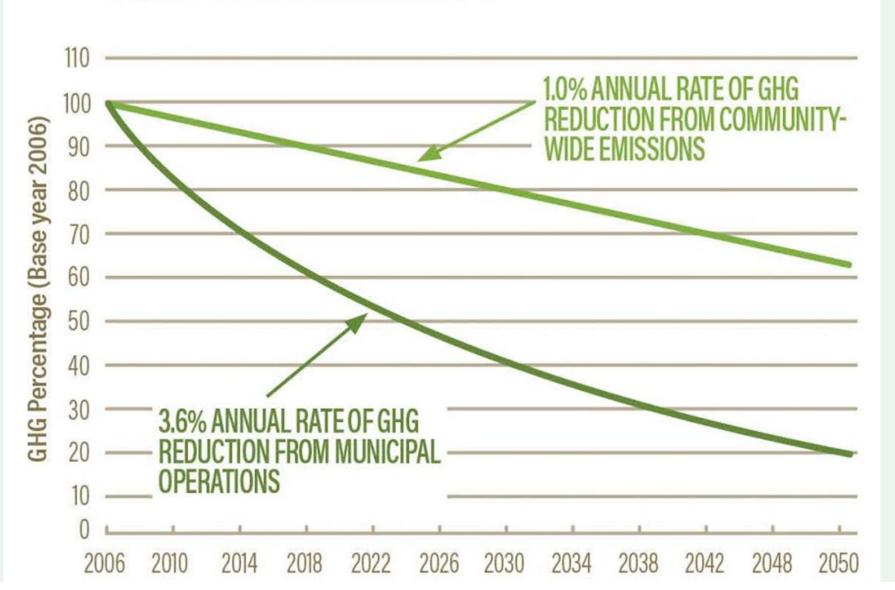
After decades of progress, the rate of preventable premature deaths has begun to creep upwards. Similarly, although the gap among racial groups has narrowed, it remains persistently high. And, where you live still strongly predicts how long you live.

\* For more information: bit.ly/2019Technical Report.

#### Past NJ GHG Emissions and Needed IPCC Reductions



# REDUCTIONS REQUIRED FOR GOLD STAR IN ENERGY



### High-Impact Strategies for Lowering GHG

# GHG from municipal operations and facilities

- Municipal buildings
- Fleet Management
- On-site and purchased renewable energy

#### Community-wide GHG

- Make Your Town
   Electric Vehicle Friendly
- Public Electric Vehicle Charging Infrastructure
- Make Your Town Solar Friendly
- Community Led Solar Initiatives
- Residential Energy Efficiency
- Commercial Energy Efficiency

# Waste

Crisis in recycling market = more waste diverted to incinerators and landfills

Total consumption is not declining





### Gold Star Standard Water

Water supply, quality and access

Completion of three actions + development of an application for Water Gold = a municipal road map for determining two additional actions for continual improvements.





**Environmental Resource Inventory** 

Water Story

Integrated Water Planning

#### Water Gold Task Force

Andrew Hendry, New Jersey Utilities Association Dan Van Abs, Rutgers University Ed DiFiglia, New Jersey Future Ellen Creveling, The Nature Conservancy Jennifer Coffey, ANJEC Jennifer Feltis Cortese, NJDEP Jim Waltman, Michael Pisauro and Lia Mastropolo, The Watershed Institute John Hasse, Rowan University Kristi MacDonald, Raritan Headwaters Margaret Waldock, **Dodge Foundation** Swarna Muthukrishnan, Clean Ocean Action Sophie Glovier, Princeton EC Thomas Flynn, Woodbridge Township Michael Furrey, American Water Works Assoc.





# Health

Impacting the community determinants of health

Building a culture of health





# Celebrating 10 Years

#### Video Contest

How has the Sustainable Jersey movement impacted your community?

Submission deadline: September 8

Prizes: \$1,000, \$500, \$500





### Next 10 Years

A process to envision the future of Sustainable Jersey

- 3 Fall events across New Jersey
- An online platform to discuss ideas
- A window of opportunity to evolve
- A commitment to improving



### **The Next 10 Years**

#### A Conversation

Randall Solomon, Sustainable Jersey
Debbie Mans, NJDEP
Sara Bluhm Gibson, NJBPU
Michael Darcy, NJ League of Municipalities
Margaret Waldock, Geraldine R. Dodge
Foundation
Arati Kreibich, Glen Rock Borough

